# FINANCIAL ACCOUNTING

**NINTH EDITION** 

## LIBBY / LIBBY / HODGE



**DECK** 63.32



LUV 36.92



CMG 717.99



FIZZ 25.56



AMZN 514.75



**AAPL** 112.11



HOG 56.43



SBUX 55.41



WFM 32.84

# Financial Accounting

**Robert Libby** 

**Cornell University** 

Patricia A. Libby

Ithaca College

Frank Hodge

University of Washington



To: Herman and Doris Hargenrater Oscar and Selma Libby Laura Libby and Brian Plummer Abby, Grace, and Claire Hodge

For more than 30 years, Dan Short has been an exceptional teacher, administrator, and textbook author. We have worked with Dan on *Financial Accounting* for more than 20 years. Over that period, he has been our mentor, trusted advisor, and coauthor. In fact, without Dan, we would never have completed our first edition. Dan is a truly gifted writer, has a great sense of humor, and we are proud to call him our friend. We wish Dan a well-earned and joyous retirement.



#### FINANCIAL ACCOUNTING, NINTH EDITION

Published by McGraw-Hill Education, 2 Penn Plaza, New York, NY 10121. Copyright © 2017 by McGraw-Hill Education. All rights reserved. Printed in the United States of America. Previous editions © 2014, 2011, and 2009. No part of this publication may be reproduced or distributed in any form or by any means, or stored in a database or retrieval system, without the prior written consent of McGraw-Hill Education, including, but not limited to, in any network or other electronic storage or transmission, or broadcast for distance learning.

Some ancillaries, including electronic and print components, may not be available to customers outside the United States.

This book is printed on acid-free paper.

1234567890DOW/DOW109876

ISBN 978-1-259-22213-9 MHID 1-259-22213-6

Senior Vice President, Products & Markets: *Kurt L. Strand* Vice President, General Manager, Products & Markets:

Marty Lange

Vice President, Content Design & Delivery: Kimberly

Meriwether David

Managing Director: *Tim Vertovec*Senior Brand Manager: *Natalie King*Director, Product Development: *Rose Koos*Director of Digital Content: *Patricia Plumb*Lead Product Developer: *Ann Torbert*Senior Product Developer: *Rebecca Mann*Marketing Manager: *Kyle Burdette*Market Development Manager: *Erin Chomat*Senior Digital Product Analyst: *Xin Lin* 

Director, Content Design & Delivery: Linda Avenarius

Program Manager: Daryl Horrocks

Content Project Managers: Lori Koetters, Angela Norris

Buyer: Susan K. Culbertson Design: Debra Kubiak

Content Licensing Specialists: Melissa Homer, Beth A. Thole Cover images: Burrito: Dave Bradley Photography/Getty Images; Airplane: © Carlos E. Santa Maria/Shutterstock; Sandals: Teva/AP Images; Watch: © PG Pictures/Alamy; Boxes: Justin Sullivan/Getty Images; Soda: © Brent Hofacker/Shutterstock; Vegetables: © Adisa/Shutterstock; Coffee: © The McGraw-Hill Companies, Inc./Jill Braaten, photographer; Motorcycle: John B. Carnett/Getty Images; Background water image: © Tatiana Belova/Shutterstock

Compositor: SPi Global Printer: R. R. Donnelley

All credits appearing on page or at the end of the book are considered to be an extension of the copyright page.

#### Library of Congress Cataloging-in-Publication Data

Names: Libby, Robert, author. | Libby, Patricia A., author. | Hodge, Frank, 1965- author.

Title: Financial accounting / Robert Libby, Patricia A. Libby, Frank Hodge. Description: Ninth edition. | New York, NY: McGraw-Hill Education, 2017.

Identifiers: LCCN 2015036286 | ISBN 9781259222139 (alk. paper)

Subjects: LCSH: Accounting. | Corporations—Accounting. | Financial statements.

Classification: LCC HF5636 .L53 2017 | DDC 657—dc23 LC record available at http://lccn.loc.gov/2015036286

The Internet addresses listed in the text were accurate at the time of publication. The inclusion of a website does not indicate an endorsement by the authors or McGraw-Hill Education, and McGraw-Hill Education does not guarantee the accuracy of the information presented at these sites.

## **ABOUT THE AUTHORS**

#### **ROBERT LIBBY**



Robert Libby is the David A. Thomas Professor of Accounting and Accounting Area Coordinator at Cornell University, where he teaches the introductory financial accounting course. He previously taught at the University of Illinois, Pennsylvania State University, the University

of Texas at Austin, the University of Chicago, and the University of Michigan. He received his BS from Pennsylvania State University and his MAS and PhD from the University of Illinois; he also successfully completed the CPA exam (Illinois).

Bob was selected as the AAA Outstanding Educator in 2000 and received the AAA Outstanding Service Award in 2006 and the AAA Notable Contributions to the Literature Award in 1985 and 1996. He has received the Core Faculty Teaching Award multiple times at Cornell. Bob is a widely published author and researcher specializing in behavioral accounting. He has published numerous articles in The Accounting Review; Journal of Accounting Research; Accounting, Organizations, and Society; and other accounting journals. He has held a variety of offices, including vice president, in the American Accounting Association, and he is a member of the American Institute of CPAs and the editorial boards of The Accounting Review and Accounting, Organizations, and Society.

#### PATRICIA A. LIBBY



Patricia Libby is associate professor of accounting at Ithaca College, where she teaches the undergraduate financial accounting course. She previously taught graduate and undergraduate financial accounting at Eastern Michigan University and the University of Texas. Before entering aca-

demia, she was an auditor with Price Waterhouse (now PricewaterhouseCoopers) and a financial

administrator at the University of Chicago. She is also faculty advisor to Beta Alpha Psi and Ithaca College Accounting Association. She received her BS from Pennsylvania State University, her MBA from DePaul University, and her PhD from the University of Michigan; she also successfully completed the CPA exam (Illinois).

Pat conducts research on using cases in the introductory course and other parts of the accounting curriculum. She has published articles in *The Accounting Review, Issues in Accounting Education*, and *The Michigan CPA*.

#### FRANK HODGE



Frank Hodge is the chair of the Accounting Department and the Harrington Family Endowed Professor at the University of Washington's Foster School of Business. Frank also serves in the President's Office as the University of Washington's Faculty Athletics Representative to the PAC-

12 Conference and the National Collegiate Athletic Association.

Frank joined the faculty at the University of Washington in 2000. He earned his MBA and PhD degrees from Indiana University. Frank teaches financial accounting and financial statement analysis to undergraduate students, full-time MBA students, executive MBA students, and intercollegiate athletic administrators. Frank's research focuses on how individuals use accounting information to make investment decisions and how technology influences their information choices. Frank was one of six members of the Financial Accounting Standards Research Initiative team and has presented his research at the Securities and Exchange Commission. Frank is on the editorial boards of The Accounting Review; Contemporary Accounting Research; and Accounting, Behavior and Organizations. He also has published articles in The Accounting Review; Contemporary Accounting Research; Accounting, Organizations, and Society, Accounting Horizons; and several other journals. Frank lives in Seattle with his wife and two daughters.

## A TRUSTED LEADER FOR

New author Frank Hodge joins the award-winning author team of Bob Libby and Pat Libby to continue *Financial Accounting*'s best-selling tradition of helping the instructor and student become partners in learning. Libby/Libby/Hodge uses a remarkable learning approach that keeps students engaged and involved in the material from the first day of class.

Libby/Libby/Hodge's *Financial Accounting* maintains its leadership by focusing on three key attributes:

#### THE PIONEERING FOCUS COMPANY APPROACH

The Libby/Libby/Hodge authors' trademark focus company approach is the best method for helping students understand financial statements and the real-world implications of financial accounting for future managers. **This approach shows that accounting is relevant and motivates students by explaining accounting in a real-world context.** Throughout each chapter, the material is integrated around a familiar focus company, its decisions, and its financial statements. This provides the perfect setting for discussing the importance of accounting and how businesses use accounting information.

## A BUILDING-BLOCK APPROACH TO TEACHING TRANSACTION ANALYSIS

Faculty agree the accounting cycle is the most critical concept to learn and master for students studying financial accounting. Libby/Libby/Hodge believes students struggle with the accounting cycle when transaction analysis is covered in one chapter. If students are exposed to the accounting equation, journal entries, and T-accounts for both balance sheet and income statement accounts in a single chapter, many are left behind and are unable to grasp material in the next chapter, which typically covers adjustments and financial statement preparation.

"The book does an excellent job of using real-world examples to highlight the importance of understanding financial accounting to students who may or may not be interested in pursuing accounting careers. I think this book will hold students' attention, without sacrificing the technical information that provides the foundation for further accounting coursework. Exceptionally well-written and nicely organized."

-Paul Hribar, University of Iowa

The market-leading Libby/Libby/ Hodge approach spreads transaction analysis coverage over two chapters so that students have the time to master the material. In Chapter 2 of *Financial Accounting*, students are exposed to the accounting equation and transaction analysis for investing and financing transactions that affect only balance sheet accounts. This

## STUDENTS AND INSTRUCTORS

provides students with the opportunity to learn the basic structure and tools used in accounting in a simpler setting. In Chapter 3, students are exposed to more complex operating transactions that also affect income statement accounts. By slowing down the introduction of transactions and giving students time to practice and gain mastery, this buildingblock approach leads to greater student success in their study of later topics in financial accounting such as adjusting entries. After the students have devel-

**Accounting Cycle** Start Early Compress Coverage Extend Coverage (Libby/Libby/Hodge approach) Overview of F/S and Users Overview of F/S and Users Overview of F/S and Users, B/S and I/S Transactions with **Accounting Equation B/S** Transactions F/S, Ratios, and Conceptual with Accounting Equation, Framework Journal Entries, and T-accounts B/S and I/S Transactions B/S and I/S Transactions with Journal Entries and B/S and I/S Transactions with Accounting Equation, T-accounts with Accounting Equation, Journal Entries, and T-accounts Journal Entries, and T-accounts Adjustments, Closing Adjustments, Closing Adjustments, Closing Entries, F/S Preparation Entries, F/S Preparation Entries, F/S Preparation

oped an understanding of the complete accounting cycle and the resulting statements, Chapter 5 takes students through the corporate reporting and analysis process.

This graphic shows a detailed comparison of the Libby/Libby/Hodge approach to the accounting cycle chapters compared to the approach taken by other financial accounting texts.

The authors' approach to introducing the accounting cycle has been tested in peerreviewed, published research studies. One of these award-winning studies has

shown that the accounting cycle approach used in this textbook yields learning gains that outpace approaches used in other textbooks by a significant margin.

## POWERFUL TECHNOLOGY FOR TEACHING AND STUDY

Students have different learning styles and conflicting time commitments, so they want technology tools that will help them study more efficiently and effectively. The ninth edition includes the best technology available with Connect's latest features—SmartBook, Connect Insight, and new study, practice, and assessment materials.

"[Libby, Libby, Hodge] does a great job explaining financial accounting concepts to college students on an introductory level."

-Peggy O'Kelly, Northeastern University

"The text has some of the best discussions that I have seen in introductory texts of statement of cash flows and financial statement analysis topics."

-Marilyn Misch, Pepperdine University

## MARKET-LEADING PEDAGOGY

Financial Accounting, 9e, offers a host of pedagogical tools that complement the different ways you like to teach and the ways your students like to learn. Some offer information and tips that help you present a complex subject; others highlight issues relevant to what your students read online or see on television. Either way, Financial Accounting's pedagogical support will make a real difference in your course and in your students' learning.



**FINANCIAL ANALYSIS BOXES**—These features tie important chapter concepts to real-world decision-making examples. They also highlight alternative viewpoints and add to the critical-thinking and decision-making focus of the text.

**A QUESTION OF ETHICS BOXES**—These boxes appear throughout the text, conveying the importance and the consequences of acting responsibly in business practice.

"Excellent book with very good and clear writing, coverage, illustrations and overall very student friendly."

-Kashi Balachandran, New York University

## AND CONTENT

#### FOCUS ON CASH FLOWS BOXES—Each

of the first eleven chapters includes a discussion and analysis of changes in the cash flows of the focus company and explores the decisions that caused those changes.

#### KEY RATIO ANALYSIS BOXES—Each box

presents ratio analysis for the focus com-

pany in the chapter as well as for comparative companies. Cautions are also provided to help students understand the limitations of certain ratios.

**INTERNATIONAL PERSPECTIVE BOXES**—These boxes highlight the emergence of global accounting standards (IFRS) at a level appropriate for the introductory student.

"The textbook focuses on the key accounting concepts and is written clearly so that it is easy for students to understand."

-Rada Brooks, University of California Berkeley, Haas School of Business

"The real-life examples are an excellent way to draw in the student and I thought that the ethics components and IFRS components were an excellent addition."

-Tammy Metzke, Milwaukee Area Technical College

#### Cash Flows from Operations. Net Income, and the Quality of Earnings

ments made in this chapter affected cash, the cash flow categories identified on the Cash T-account

Many standard financial analysis texts warn analysts to look for unusual deferrals and accruals when they attempt to predict future periods' earnings. They often suggest that wide disparities between net income and cash flow from operations are a useful warning sign. For example, Subramanyan suggests the following:

Accounting accruals determining net income rely on estimates, deferrals, allocations, and valuations. These considerations sometimes allow more subjectivity than do the factors determining cash flows. For this reason we often relate eash flows from operations to net income in assessing its quality.


at the end of Chapter 3 remain the same.



FOCUS ON CASH FLOWS

As presented in the previous chapters, the statement of cash flows explains the difference between the ending and beginning balances in the Cash account on the balance sheet during the accounting period. Put simply, the cash flow statement is a categorized list of all transactions of the period that affected the Cash account. The three categories are operating, investing, and financing activities. Since no adjust-

## PRACTICE IS KEY TO SUCCESS



## PAUSE FOR FEEDBACK AND SELF-STUDY QUIZ


Research shows that students learn best when they are actively engaged in the learning process. This active learning feature engages the student, provides interactivity, and promotes efficient learning. These quizzes ask students to pause at strategic points throughout each chapter to ensure they understand key points before moving ahead.

"The Pause for Feedback and Self-Study Quizzes give the student the opportunity to test their understanding of the material before moving forward and also assist in breaking up the chapter into manageable sections."

-Betty P. David, Francis Marion University

#### **GUIDED HELP**


Today's students have a wide variety of time commitments. And research shows that when they have difficulty understanding a key concept, they benefit most when help is available immediately. Our unique Guided Help feature provides a narrated, animated, step-by-step walk-through of select topics covered in the Self-Study Quiz that students can view at any time through their mobile device or online. It also saves office hour time!



## IN FINANCIAL ACCOUNTING

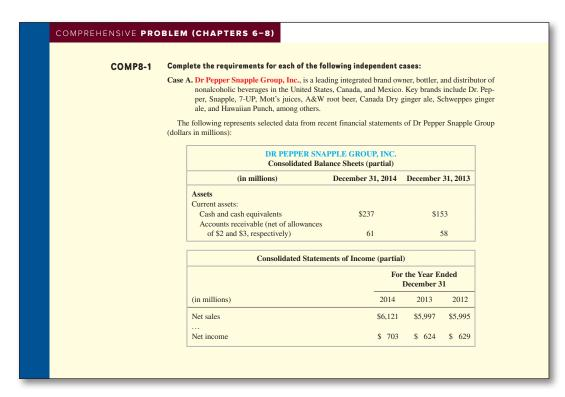
#### **CHAPTER TAKE-AWAYS**

End-of-chapter summaries complement the learning objectives outlined at the beginning of the chapter.



#### **COMPREHENSIVE PROBLEMS**

Selected chapters include problems that cover topics from earlier chapters to refresh, reinforce, and build an integrative understanding of the course material.



#### connect CASES AND PROJECTS Annual Report Cases CP1-1 Finding Financial Information Refer to the financial statements of American Eagle Outfitters in Appendix B at the end of this book. Skim the annual report. Look at the income statement, balance sheet, and cash flow statement closely at the mount report. LANK at the income statement, balance sheet, and cash flow statement closely and attempt to infer what kinds of information they report. Then answer the following questions based on the report. What types of products does American Eagle Outfitters sell? 2. On what date does American Eagle Outfitters's most recent reporting year end? Balance sheets? Income statements? Cash flow statements? Did its total assets increase or decrease over the last year? How much inventory (in dollars) did the company have as of January 31, 2015 (accountants would call this the ending balance)? Write out the basic accounting (balance sheet) equation and provide the values in dollars reported by the company as of January 31, 2015. CP1-2 Finding Financial Information Refer to the financial statements of Urban Outfitters in Appendix C at the end of this book

#### CASES AND PROJECTS

This section includes annual report cases. financial reporting and analysis cases, critical thinking cases, and financial reporting and analysis team projects. The real-world company analysis theme is continued in this section, giving students practice comparing American Eagle and Urban Outfitters among other relevant companies. **New** for the ninth edition: several of these Cases and Projects are now in Connect as auto-graded assignment option.

#### **connect**

#### Financial Statements for a New Business Plan

Penny Cassidy is considering forming her own pool service and supply company, Penny's Pool Service & Supply, Inc. (PPSS). She has decided to incorporate the business to limit her legal liability. She expects to invest \$20,000 of her own savings and receive 1,000 shares of common stock. Her plan for the first year of operations forecasts the following amounts at December 31, the end of the current year: (2sh in bank, \$2,900; amounts due from customers for services rendered, \$2,300; pool supplies inventory, \$4,600; equipment, \$28,000; amounts owed to **Pool Corporation, Inc.**, a pool supply wholesaler, \$3,500; note payable to the bank, \$5,000. Penny forecasts first-year sales of \$60,000, wages of \$24,000, cost of supplies used of \$8,200, other administrative expenses of \$4,500, and income tax expense of \$4,000. She expects to pay herself a \$10,000 dividend as the sole stockholder

If Penny's estimates are correct, what would the following first-year financial statements look like for Penny's Sethiadas de Cortect, van would uit onlowing inseyear Imar Penny's Pool Service & Supply (use Exhibits 1.2, 1.3, and 1.4 as models)? 1. Income statement 2. Statement of stockholders' equity 3. Balance sheet

#### **CONTINUING PROBLEM**

The continuing case revolves around Penny's Pool Service & Supply, Inc., and its largest supplier, Pool Corporation, Inc. In the first five chapters, the continuing case follows the establishment, operations, and financial reporting for Penny's. In Chapter 5, Pool Corporation, a real publicly traded corporation, is also introduced in more detail. The Pool Corporation example is then extended to encompass each new topic in the remaining chapters.

"This is an excellent book that can be used for both an introductory course as well as an MBA class. The book has a simple, conversational and easy-to-understand writing style. The book is also very well organized and has a lot of end-of-chapter material. This is one of the best financial accounting books that I have come across. It is a must for a financial accounting course."

—Syed Hasan, George Mason University

## WHAT'S NEW IN THE 9th EDITION?

In response to feedback and guidance from numerous financial accounting faculty, the authors have made many important changes to the ninth edition of *Financial Accounting*, including the following:

- Integrated new focus companies including Amazon, the world's largest Internet retailer; Whole Foods Market, a supermarket chain specializing in organic food; and Graham Holdings Company, a company that expands primarily through investing in other companies, including Kaplan, Inc.
- **Detailed edit of Chapters 9, 10, and 11** to use consistent terminology throughout each chapter and more closely link content to other chapters.
- Expanded the number of Guided Help features in the text to provide more of these narrated, animated, step-by-step examinations of select topics in the Self-Study Quizzes in each chapter.
- Reviewed, updated, and introduced new end-of-chapter material in each chapter to support new topics and learning objectives. In addition, other new McGraw-Hill Connect® problem formats include General Ledger Problems that auto-post from journal entries to T-accounts to trial balances, Excel Simulations, and Interactive Presentations.
- Added new Annual Report Cases that can be auto-graded in Connect. In addition, the Cases and Projects content from the book is also now available in Connect as either autograded or manually graded questions.

#### Chapter 1

#### Focus Company: Le-Nature's Inc.

- Chapter 1 is written around a recent accounting fraud that is exciting, yet simple. Students are introduced to the structure, content, and use of the four basic financial statements through the story of two brothers who founded Le-Nature's Inc., a natural beverage company. Le-Nature's financial statements are used to support increases in borrowing for expansion. When actual sales do not live up to expectations, the brothers turn to financial statement fraud to cover up their failure, which emphasizes the importance of controls, responsible ethical conduct, and accurate financial reporting.
- GUIDED HELP feature provides all users
   of the text with free access to step-by step video instruction on preparing a
   simple balance sheet, income statement,
   and statement of stockholders' equity
   for LaCrosse Footwear, a leading out door footwear company.
- More algorithmic exercises included in Connect<sup>®</sup>.

- New CONTINUING PROBLEM added to the end-of-chapter problems based on the activities of Penny's Pool Service & Supply and its supplier, Pool Corporation. These companies provide a consistent context for summarizing the key points emphasized in each chapter. In Chapter 1, students prepare a basic income statement, statement of stockholders' equity, and balance sheet based on Penny's estimates for the first year.
- New Annual Report Case that can be graded through Connect.
- New and updated real companies in end-of-chapter exercises, problems, and cases.

#### Chapter 2

#### Focus Company: Chipotle Mexican Grill

 Chapter 2 introduces the accounting cycle for Chipotle Mexican Grill, a trendy, yet relatively simple company.
 The chapter integrates financial information for investing and financing activities for the first quarter of 2015, resulting in the company's actual quarterly balance

- sheet (with a few simplifications). This fast-casual restaurant does not utilize franchising, thus reducing the complexities found with most other competitors and allowing focused emphasis on transaction analysis, journal entries, T-accounts, and the structure of the balance sheet.
- Focus and contrast company data updated.
- Update of the conceptual framework to reflect the new definitions from the FASB.
- Simplified account titles that relate more closely to end-of-chapter material.
- T-accounts now follow each transaction to illustrate posting the effects, while marginal notes have been deleted for a cleaner visual approach.
- New additional GUIDED HELP feature provides free access to step-by-step video instruction applying transaction analysis to identify accounts and effects on the accounting equation. This is in addition to the existing Guided Help for recording, posting, and classifying accounts for financing and investing activities.

- **New CONTINUING PROBLEM** added to the end-of-chapter problems based on the activities of Penny's Pool Service & Supply and its supplier, Pool Corporation. These companies provide a consistent context for summarizing the key points emphasized in each chapter. In Chapter 2, students prepare journal entries, post to T-accounts, prepare a trial balance and classified balance sheet, identify investing and financing activities affecting cash flows, and compute and interpret the current ratio based on the balance sheet for Penny's Pool Service & Supply.
- New and updated real companies, as well as additional exercises on key concepts, in end-of-chapter exercises, problems, and cases.
- New Annual Report Case that can be graded through Connect.

#### Chapter 3

#### Focus Company: Chipotle Mexican Grill

- Chapter 3 builds on Chapter 2 by explaining and illustrating transaction analysis for operating activities for the first quarter of 2015 for Chipotle Mexican Grill. Students apply their knowledge of accounting concepts by preparing journal entries and posting to T-accounts using Chapter 2 transactions involving revenues and expenses.
- Focus and contrast company data updated.
- New concepts based on the FASB's Accounting Standards Updates for revenue recognition and expense recognition are incorporated in the chapter and end-of-chapter material.
- New additional GUIDED HELP feature provides free access to step-by-step video instruction applying transaction analysis to identify accounts and effects on the accounting equation. This is in addition to the existing Guided Help for identifying revenue and expense account titles and amounts for a given period.

- New CONTINUING PROBLEM added to the end-of-chapter problems based on the activities of Penny's Pool Service & Supply and its supplier, Pool Corporation. These companies provide a consistent context for summarizing the key points emphasized in each chapter. In Chapter 3, students prepare journal entries, create a classified income statement, and calculate and analyze the net profit margin for Penny's Pool Service & Supply.
- New and updated real companies, as well as additional exercises on key concepts, in end-of-chapter exercises, problems, and cases.
- **New** Annual Report Case that can be graded through Connect.

#### Chapter 4

## Focus Company: Chipotle Mexican Grill

- Chapter 4 builds on Chapters 2 and 3 by explaining and illustrating end-of-period adjustments, financial statements, and closing the records for the first quarter of 2015 for Chipotle Mexican Grill.
- Focus and contrast company data updated.
- The process for identifying and recording an adjustment at the end of the period has been modified to provide a logical progression—with the journal entry followed by the effects on the accounting equation, followed by posting the effects in the T-accounts—with less marginal clutter.
- New additional GUIDED HELP feature provides free access to step-by-step video instruction on recording a closing entry. This is in addition to the existing Guided Help for recording adjusting entries.
- New CONTINUING PROBLEM added to the end-of-chapter problems based on the activities of Penny's Pool Service & Supply and its supplier, Pool Corporation. These companies provide a consistent context for summarizing the key

- points emphasized in each chapter. In Chapter 4, students prepare adjusting journal entries for Penny's Pool Service & Supply.
- New and updated real companies, as well as additional exercises on key concepts, in end-of-chapter exercises, problems, and cases.
- New Annual Report Case that can be graded through Connect.

#### Chapter 5

#### Focus Company: Apple Inc.

- Chapter 5 has been rewritten around the most recent financial statements and corporate governance and disclosure processes of Apple Inc., students' favorite technology company.
- Focus and contrast company data updated.
- Focus of the chapter has been narrowed to three topics: details of the corporate governance and disclosure process; financial statement formats and important subtotals, totals, and additional disclosures; and the analysis of financial statements through gross profit, net profit, total asset turnover, and return on assets analysis.
- Fraud triangle provides the basis for the corporate governance discussion.
- New section on the effects of transactions on key ratios added to tie in the chapter to material in Chapters 2, 3, and 4.
- GUIDED HELP feature provides free access to step-by-step video instruction on preparing a detailed classified income statement and balance sheet from a trial balance for Amazon.com, the world's largest online retailer.
- More algorithmic exercises included in Connect.
- Two new CONTINUING PROBLEMS
   added to the end-of-chapter problems.
   The first asks students to evaluate the effects of key transactions on important statement subtotals and financial ratios

for Penny's Pool Service & Supply. The second introduces Penny's supplier, Pool Corporation, a public company, and asks students to prepare a detailed classified income statement and balance sheet and compute the gross profit percentage and return on assets ratios.

- New Annual Report Case that can be graded through Connect.
- New and updated real companies in end-of-chapter exercises, problems, and cases

#### Chapter 6

#### Focus Company: Deckers Brands

- Focus and contrast company data updated.
- Content narrowed to three related topics: determinants of net sales, receivables valuation, and control of cash.
- Exhibits reorganized to better reflect the chapter flow.
- Coverage of bad debt recoveries increased.
- Coverage of electronic banking increased.
- **Two New GUIDED HELP** features provide free access to step-by-step video instruction on (1) preparing entries related to bad debts and determining their financial statement effects and (2) using aging to estimate bad debt expense.
- More algorithmic exercises included in Connect.
- New CONTINUING PROBLEM added to the end-of-chapter problems. Students are asked to make summary entries for bad debts and compute the amount to be reported as net sales for Pool Corporation, a public company.
- New Annual Report Case that can be graded through Connect.
- New and updated real companies in end-of-chapter exercises, problems, and cases.

#### Chapter 7

#### Focus Company: Harley-Davidson, Inc.

- Focus and contrast company data updated.
- Coverage of perpetual versus periodic inventory systems moved to section on cost of goods sold near the beginning of the chapter.
- New rules for applying lower-of-costor-market to inventories covered at an appropriate level for the introductory course.
- Two New GUIDED HELP features provide free access to step-by-step video instruction on (1) computation of goods available for sale and cost of goods sold and (2) computing cost of goods sold and ending inventory under FIFO and LIFO costing methods.
- Exhibits 7.4 and 7.5 revised to make it easier to see the effects of FIFO, LIFO, and average costing methods on the financial statements.
- Supplement B added to demonstrate the effects of determining FIFO and LIFO cost of goods sold under periodic versus perpetual inventory systems.
- More algorithmic exercises included in Connect.
- New CONTINUING PROBLEM added to the end-of-chapter problems. Students are asked to compute the effects of the LIFO/FIFO choice for inventory items with increasing and decreasing costs for Pool Corporation, a public company.
- **New** Annual Report Case that can be graded through Connect.
- New and updated real companies in end-of-chapter exercises, problems, and cases.

#### Chapter 8

#### Focus Company: Southwest Airlines

 Chapter 8 illustrates the acquisition, use, repair and improvement, and disposal of property, plant, and equipment, followed by an illustration of accounting and reporting for intangible assets and

- natural resources, at several companies including Cisco Systems, Walt Disney Company, Papa John's International, and International Paper, among others.
- Focus and contrast company data updated.
- New additional GUIDED HELP feature provides free access to step-by-step video instruction on recording a disposal of an asset. This is in addition to the existing Guided Help for determining cost and creating depreciation schedules under straight-line, units-of-production, and declining-balance methods.
- New CONTINUING PROBLEM added to the end-of-chapter problems. Based on the activities of Pool Corporation, students are asked to determine cost; create depreciation schedules under straight-line, units-of-production, and declining-balance methods; and dispose of an asset.
- New and updated real companies, as well as additional exercises on key concepts, in end-of-chapter exercises, problems, and cases.
- New Annual Report Case that can be graded through Connect.

#### Chapter 9

#### Focus Company: Starbucks

- Focus company data updated. New contrast companies added.
- Complete revision of chapter content to more closely link content to other chapters and to use consistent terminology throughout the chapter.
- Updated present value discussion and graphics for both single amounts and annuities. Chapter now includes descriptions of how to calculate present values using tables, calculators, and Excel.
- New GUIDED HELP features teach students the steps required to compute present values using two popular calculator models (HP 10BII+ and HP 12C) and Excel.
- New Supplement A uses vivid graphics to display the steps required to compute

- present values using two popular calculator models (HP 10BII+ and HP 12C) and Excel.
- New CONTINUING PROBLEM added to the end-of-chapter problems. Students are asked to record transactions that affect the liabilities section of the balance sheet for Pool Corporation, a public company.
- New Annual Report Case that can be graded through Connect.
- New and updated real companies in end-of-chapter exercises, problems, and cases.
- End-of-chapter material completely updated to seamlessly match the content of the chapter.

#### Chapter 10

#### Focus Company: Amazon

- New focus company and new contrast companies.
- Complete revision of chapter content to more closely link content to other chapters and to use consistent terminology throughout the chapter.
- New graphics that visually help students understand the timing of bond payments and the accounting for bonds.
- New FINANCIAL ANALYSIS feature describes bond ratings and bond rating agencies.
- Revised structure allows instructors to seamlessly assign accounting for bonds with or without the use of discount and premium accounts.
- New GUIDED HELP features walk students through (1) how to calculate the present value of a bond issued at a premium and (2) how to account for the bond over its life.
- New discussion of accounting for bond issuance costs.
- New CONTINUING PROBLEM added to the end-of-chapter problems.
   Students are asked to record bond transactions for Pool Corporation, a public company.

- New Annual Report Case that can be graded through Connect.
- New and updated real companies in end-of-chapter exercises, problems, and cases
- End-of-chapter material completely updated to seamlessly match the content of the chapter.

#### Chapter 11

#### Focus Company: Whole Foods Market

- New focus company and new contrast companies.
- Complete revision of chapter content to more closely link content to other chapters and to use consistent terminology throughout the chapter.
- New discussion of stock splits effected in the form of a stock dividend.
- New FINANCIAL ANALYSIS feature on preferred stock.
- New CONTINUING PROBLEM added to the end-of-chapter problems. Students are asked to record transactions that affect the equity section of the balance sheet for Pool Corporation, a public company.
- New Annual Report Case that can be graded through Connect.
- New and updated real companies in end-of-chapter exercises, problems, and cases.
- End-of-chapter material completely updated to seamlessly match the content of the chapter.

#### Chapter 12

## Focus Company: National Beverage

#### Corporation

- Focus and contrast company data updated.
- Two New GUIDED HELP features provide free access to step-by-step video instruction on (1) preparing the operating section of the statement of cash flows using the indirect method and (2) preparing the investing and financing sections of the statement of cash flows.

- Supplement C and related problem material illustrate preparation of the complete statement of cash flows using the T-account approach.
- More algorithmic exercises included in Connect.
- New CONTINUING PROBLEM added to the end-of-chapter problems. Students are asked to prepare a complete statement of cash flows for Pool Corporation, a public company.
- **New** Annual Report Case that can be graded through Connect.
- New and updated real companies in endof-chapter exercises, problems, and cases.

#### Chapter 13

#### Focus Company: The Home Depot

- Focus company data updated.
- Complete revision of chapter content to more closely link content to other chapters and to use consistent terminology throughout the chapter.
- New discussion of DuPont analysis.
- Ratio formulas in chapter updated to be consistent with formulas provided in previous chapters.
- New CONTINUING PROBLEM added to the end-of-chapter problems. Students are asked to download the latest financial statements for Pool Corporation, a public company, and compute various ratios discussed in the chapter.
- **New** Annual Report Case that can be graded through Connect.
- New and updated real companies in end-of-chapter exercises, problems, and cases.
- End-of-chapter material completely updated to seamlessly match the content of the chapter.

#### Appendix A

## Focus Company: Graham Holdings Company

New focus company, Graham Holdings Company, a company that expands

primarily through investing in other companies, including **Kaplan, Inc.** (top admissions test preparation organization). Accounting and reporting are discussed and illustrated for: (1) debt securities held to maturity, (2) passive investments using the fair value method, (3) investments involving significant influence using the equity method, and (4) investments in controlling interests.

- Focus and contrast company data updated.
- GUIDED HELP feature provides free access to step-by-step video instruction on accounting for and reporting available-forsale securities as investments at fair value.
- New CONTINUING PROBLEM added to the end-of-chapter problems. Using the activities of Pool Corporation, students
- are asked to record passive investments as trading securities and as available-forsale securities over a three-year period.
- New and updated real companies, as well as additional exercises on key concepts, in end-of-chapter exercises, problems, and cases.
- **New** Annual Report Case that can be graded through Connect.



Required=Results

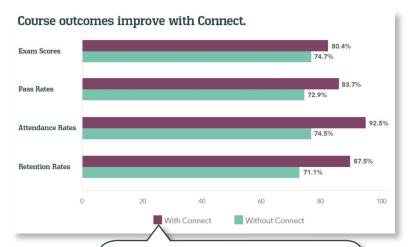


# McGraw-Hill Connect® Learn Without Limits

Connect is a teaching and learning platform that is proven to deliver better results for students and instructors.

Connect empowers students by continually adapting to deliver precisely what they need, when they need it, and how they need it, so your class time is more engaging and effective.

88% of instructors who use **Connect** require it; instructor satisfaction **increases** by 38% when **Connect** is required.



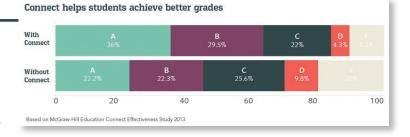
Using Connect improves passing rates by 10.8% and retention by 16.4%.

# Analytics-

## Connect Insight®

Connect Insight is Connect's new one-of-akind visual analytics dashboard that provides at-a-glance information regarding student

performance, which is immediately actionable. By presenting assignment, assessment, and topical performance results together with a time metric that is easily visible for aggregate or individual results, Connect Insight gives the user the ability to take a just-in-time approach to teaching and learning, which was never before available. Connect Insight presents data that helps instructors improve class performance in a way that is efficient and effective.



## **Adaptive**



# THE FIRST AND ONLY ADAPTIVE READING EXPERIENCE DESIGNED TO TRANSFORM THE WAY STUDENTS READ

More students earn **A's** and **B's** when they use McGraw-Hill Education **Adaptive** products.

## SmartBook<sup>®</sup>

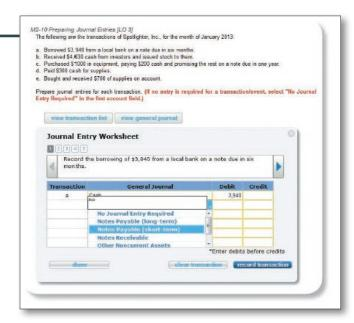
Proven to help students improve grades and study more efficiently, SmartBook contains the same content within the print book, but actively tailors that content to the needs of the individual. SmartBook's adaptive technology provides precise, personalized instruction on what the student should do next, guiding the student to master and remember key concepts, targeting gaps in knowledge and offering customized feedback, and driving the student toward comprehension and retention of the subject matter. Available on smartphones and tablets, SmartBook puts learning at the student's fingertips—anywhere, anytime.

Over **4 billion questions** have been answered, making McGraw-Hill Education products more intelligent, reliable, and precise.



## Online Assignments-

Connect helps students learn more efficiently by providing feedback and practice material when they need it, where they need it. Connect grades homework automatically and gives immediate feedback on any questions students may have missed. The extensive assignable, gradable end-of-chapter content includes a general journal application that looks and feels more like what you would find in a general ledger software package. Also, select questions have been redesigned to test students' knowledge more fully. They now include tables for students to work through rather than requiring that all calculations be done offline.



End-of-chapter questions in Connect include:

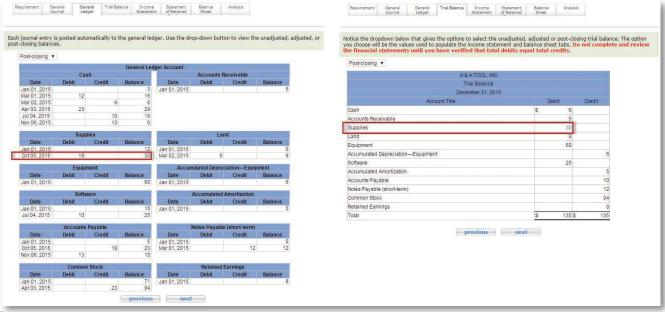
- Mini-Exercises
- Exercises
- Problems
- Comprehensive Problems
- · Continuing Problems
- NEW! Cases and Projects

"Students like the flexibility that **Connect** offers . . . They can complete their work and catch up on lectures anytime and anywhere."

-Professor Lisa McKinney, M.T.A., CPA, University of Alabama

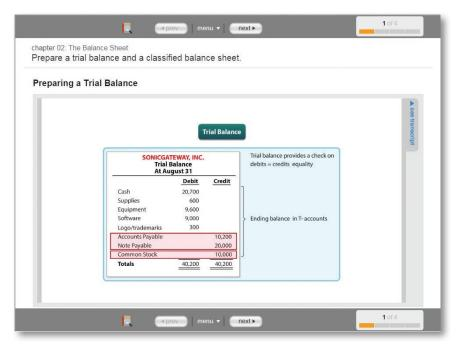
## **NEW! General Ledger Problems**

New General Ledger Problems provide a much-improved student experience when working with accounting cycle questions, offering improved navigation and less scrolling. Students can audit their mistakes by easily linking back to their original entries and can see how the numbers flow through the various financial statements. Many General Ledger Problems include an analysis tab that allows students to demonstrate their critical thinking skills and a deeper understanding of accounting concepts.



## NEW! Interactive Presentations

The Interactive Presentations provide engaging narratives of all chapter learning objectives in an assignable and interactive online format. They follow the structure of the text and are organized to match the specific learning objectives within each chapter of *Financial Accounting*. The interactive presentations provide additional explanation and enhancement of material from the text chapter, allowing students to learn, study, and practice with instant feedback, at their own pace.

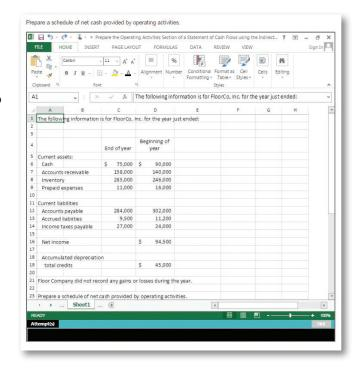


#### **NEW! Excel Simulations**

Simulated Excel Questions, assignable within Connect, allow students to practice their Excel skills—such as basic formulas and formatting—within the content of financial accounting. These questions feature animated, narrated Help and Show Me tutorials (when enabled), as well as automatic feedback and grading for both students and professors.

### **Guided Examples**

The **Guided Examples** in Connect provide a narrated, animated, step-by-step walk-through of select exercises similar to those assigned. These short presentations can be turned on or off by instructors and provide reinforcement when students need it most.



"As a student I need to interact with course material in order to retain it, and **Connect** offers a perfect platform for this kind of learning. Rather than just reading through textbooks, **Connect** has given me the tools to feel engaged in the learning process."

-Jennah Epstein Kraus, Student, Bunker Hill Community College

## **ACKNOWLEDGMENTS**

Many dedicated instructors have devoted their time and effort to help us make each edition better. We would like to acknowledge and thank all of our colleagues who have helped guide our development decisions for this and previous editions. This text would not be the success it is without the help of all of you.

#### **Board of Reviewers**

Dawn Addington, Central New Mexico Community

Ajay Adhikari, American University Gary Adna Ames, Brigham Young University Peter Aghimien. Indiana University—South Bend Nas Ahadiat, California Polytechnic University John Ahern, DePaul University

Pervaiz Alam, Kent State University Joyce Allen, Xavier University

Robert Allen, University of Utah—Salt Lake City Vern Allen, Central Florida Community College Bridget Anakwe, Plattsburgh State University of New York

Brenda Anderson, Boston University Joseph Antenucci, Youngstown State University Frank Aquilino, Montclair State University Liz Arnold. The Citadel

Florence Atiase, University of Texas-Austin Jane Baird, Minnesota State University—Mankato Kashi R. Balachandran, New York University Patricia Bancroft, Bridgewater State University Yan Bao, Frostburg State University Laurel Barfitt. Delta State University

Melody Barta, Evergreen College Ira W. Bates, Florida A&M University

Deborah Beard, Southeast Missouri State University

Daisy Beck, Louisiana State University John Bedient, Albion College

S. Douglas Beets. Wake Forest University Michael Bitter, Stetson University

Eric Blazer, Millersville University

Janell Blazovich, University of St. Thomas

L. Charles Bokemeier, Michigan State University Michael G. Booth, Cabrillo College

Sharon Borowicz. Benedictine University Scott Boylan, Washington & Lee University Mark Bradshaw, Harvard Business School

Christopher Brandon, Indiana University—Purdue

University Columbus Rodger Brannan, University of Minnesota—Duluth

Allison Brock, Imperial Valley College Rada Brooks, University of California at Berkeley

Nina Brown, Tarrant County College Amy Browning, Ivy Technical Community College Helen Brubeck, San Jose State University

Terri Brunsdon, The University of Akron Marci Butterfield, University of Utah Catherine Byrne, Boston College

Kay Carnes, Gonzaga University Nancy Cassidy, Texas A&M University

Michael Cathey, The George Washington University Kam Chan, Pace University

Chiaho Chang, Montclair State University Gretchen Charrier, University of Texas-Austin Agnes Cheng, University of Houston

Antoinette Clegg, Palm Beach Community College

Anne Clem, Iowa State University Jacklyn Collins, University of Miami

Judy Colwell, Northern Oklahoma College

Elizabeth Conner, University of Colorado-Denver Teresa Conover, University of North Texas

Scott Creech, Johnston Community College Marcia Croteau, University of Maryland-Baltimore Sue Cullers, Tarleton State University

Dori Danko, Grand Valley State University Betty David, Francis Marion University

Harold Davis. Southeastern Louisiana University Paquita Davis-Friday, Bernard M. Baruch College

Marinus DeBruine, Grand Valley State University Mark DeFond, University of Southern California

Elizabeth Demers, University of Rochester Mingcherng Deng, Columbia University

Bettve Desselle. Prairie View A&M University Carleton Donchess, Bridgewater State University

Debra Dragone, University of Delaware Allan Drebin, Northwestern University

Carolyn Dreher, Southern Methodist University

Chan Du, University of Massachusetts-Dartmouth Gene Elrod. University of North Texas

Sheri Erickson, Minnesota State University—

Harlan Etheridge, University of Louisiana—Lafayette Thomas Finnegan, University of Illinois at Urbana-Champaign

Richard Fleischman. John Carroll University Virginia Fullwood, Texas A&M University—Commerce

Cheryl Furbee, Cabrillo College Mohamed Gaber, SUNY Plattsburgh

Joseph Galante, Millersville University of Pennsylvania

Carolyn Galantine, Pepperdine University Andy Garcia, Bowling Green State University

David Gelb, Seton Hall University Lisa Gillespie, Loyola University, Chicago

Giorgio Gotti, University of Massachusetts-Boston Anthony Greig, Purdue University A. Kay Guess, St. Edward's University

Jeffrey Haber, Iona College Leon Hanouille, Syracuse University

Russell Hardin, Pittsburgh State University

Sheila Hardy, Lafayette College

Betty Harper, Middle Tennessee State David Harr, American University

Bob Hartman, University of Iowa

Sved Hasan, George Mason University

Carla Hayn, University of California—Los Angeles Haihong He, California State University—Los Angeles

Julie Head, Indiana University

Kenneth R. Henry, Florida International University Siriyama Kanthi Herath, Clark Atlanta University

Ann Ownby Hicks. North Park University

Lori Holder-Webb, University of Wisconsin

Pamela Hopcroft, Florida Community College Merle W. Hopkins, University of Southern California

Paul Hribar, University of Iowa Courtland Huber, University of Texas—Austin Dawn Hukai. University of Wisconsin-River Falls

Bob Hurt, California State Polytechnic University—

Carol Hutchinson, AB Tech

Constance M. Hylton, George Mason University

Marc Hyman, University of California—Berkeley Laura Ilcisin. University of Nebraska-Omaha

Norma Jacobs, Austin Community College Scott Jerris, San Francisco State University

Carol Johnson, Oklahoma State University Eric Johnson, Indiana University—Purdue University

Shondra Johnson. Bradlev University Christopher Jones, The George Washington

Matthew Josefy, Texas A&M University

John Karayan, California State Polytechnic University—Pomona

Robert Kasmir. The George Washington University

Beth Kern, Indiana University—South Bend Irene Kim, George Washington University

Janet Kimbrell, Oklahoma State University

Janice Klimek, University of Central Missouri Trevor Knox, Muhlenberg College

Dennis Lee Kovach. Community College of Allegheny

Tammy Kowalczyk, Western Washington University

Doug Kroll, University of Notre Dame Charles Ladd, University of St. Thomas Steven J. LaFave, Augsburg College

Christy Land, Catawba Valley Community College

Maria Leach, Auburn University at Montgomery

Terry Lease, Sonoma State

Marc Lebow, Christopher Newport University Deborah Lee, Northeastern State University

Patsy Lee, University of North Texas Christy Lefevers-Land, Catawba Valley Community College

Annette Leps, Johns Hopkins University
Seth Levine, University of Miami
Elliott Levy, Bentley University
Phil Lewis, Eastern Michigan University
June Li, University of Wisconsin—River Falls
Ling Lin, University of Massachusetts—Dartmouth
Daniel Litt, University of California—Los Angeles
Jack Little, Cornell University
Chao-Shin Liu, University of Notre Dame
Joshua Livnat, New York University
Lawrence Logan, University of Massachusetts—
Dartmouth

Patricia Lopez, Valencia Community College Barbara Lougee, University of San Diego Joseph Lupino, St. Mary's College of California Luann Lynch, University of Virginia Mary MacAusland, Cornell University Lori Mason-Olson, University of Northern Iowa Josephine Mathias, Mercer County Community College

Larry McCabe, Muhlenberg College Nick McGaughey, San Jose State University Florence McGovern, Bergen Community College Noel McKeon, Florida Community College— Jacksonville

Allison McLeod, University of North Texas Michael G. McMillan. Johns Hopkins University L. Kevin McNelis, New Mexico State University Tammy Metzke, Milwaukee Area Technical College Michael J. Meyer, University of Notre Dame Paulette Miller, Collin County Community College Tim Mills, Eastern Illinois University Marilyn Misch. Pepperdine University Birendra Mishra, University of California at Riverside Earl Mitchell, Santa Ana College Dennis P. Moore, Worcester State College Haim Mozes, Fordham University Brian Nagle, Duquesne University Ramesh Narasimhan. Montclair State University Presha Neidermeyer, Union College Samir Nissan, California Sate University-Chico Tom Nunamaker, Washington State University Peggy O'Kelly, Northeastern University John O'Shaughnessy, San Francisco State University Janet L. O'Tousa, University of Notre Dame Donald Pagach, North Carolina State—Raleigh Susan Parker, Santa Clara University Sharon Parrish, Kentucky State University Kathy Petroni, Michigan State University Catherine Plante, University of New Hampshire Kay Poston. Francis Marion University

Grace Pownall, Emory University
Olga Quintanta, University of Miami
Rama Ramamurthy, College of William & Mary
Charles Ransom, Oklahoma State University
Keith Richardson, Bellarmine University
Brenda Richter, Santa Barbara City College
Laura Rickett, Kent State University
Brandi Roberts, Southeastern Louisiana University
Joanne Rockness, University of North Carolina—
Wilmington

Lawrence Roman, Cuyahoga Community College
John Rossi III, Moravian College
John Rude, Bloomsburg University
Joan Ryan, Clackamas Community College
Karen Salmela, University of Minnesota—Duluth
Angela Sandberg, Jacksonville State University
Amy Santos, Manatee Community College
Maggie Schlerman, Central College
Andrew Schmidt, Columbia University
William Schmuhl, University of North Carolina—
Richard Schroeder, University of North Carolina—
Charlotte

Joann Segovia, Minnesota State University Moorhead Cindy Seipel, New Mexico State University Ann Selk, University of Wisconsin—Green Bay Kathleen Sevigny, Bridgewater State College Howard Shapiro, Eastern Washington University Warren Smock, Ivy Technical Community College— Lafayette

Billy Soo, Boston College
Sri Sridhanen, Northwestern University
David Stein, Metropolitan State University
Phillip Stocken, Dartmouth College
Dennis Stovall, Grand Valley State University
Joel Strong, St. Cloud State University
Gina Sturgill, Concord College
Susan Sullivan, University of Massachusetts—
Dartmouth

Martin Taylor, University of Texas—Arlington
Mack Tennyson, College of Charleston
Peter Theuri, Northern Kentucky University
W. Stewart Thomas, University of North Carolina—
Pembroke

Lynda Thompson, Massasoit Community College
Theresa Tiggeman, University of the Incarnate Word
Theodore Tully, DeVry University
Lana Tuss, Chemeketa Community College
Michael Ulinski, Pace University
Ingrid Ulstad, University of Wisconsin—Eau Claire
Marcia Veit, University of Central Florida
Charles Wain, Babson College
Rick Warne, University of Cincinnati
Charles Wasley, University of Rochester
Daniel Weddington, Ohio University—Zanesville

David Weiner, University of San Francisco
Patti Weiss, John Carroll University
Cheryl Westen, Western Illinois University
David Wiest, Washington and Lee University
Patrick Wilkie, University of Virginia
Jefferson Williams, University of Michigan
Wendy Wilson, Southern Methodist University
Peter Woodlock, Youngstown State University
Ron Woods, North Seattle Community College
Darryl Woolley, University of Idaho
Michael Yampuler, University of Houston
Kathryn Yarbrough, University of North Carolina—
Charlotte

Zhang (May) Yue, Northeastern University Xiao-Jun Zhang, University of California at Berkeley

We are grateful to the following individuals who helped develop, critique, and shape the extensive ancillary package: LuAnn Bean, Florida Institute of Technology; Jeannie Folk, College of DuPage; Julie Head, Indiana University; Shondra Johnson, Bradley University; Sara Kern, Gonzaga University; Nancy Lynch, West Virginia University; Mark McCarthy, East Carolina University; Barbara Muller, Arizona State University; Kristine Palmer, Longwood College; Ilene Leopold Persoff, Long Island University Post; Kevin Smith, Utah Valley University; Beth Woods, Accuracy Counts; and Teri Zuccaro, Clarke University.

We also have received invaluable input and support through the years from present and former colleagues and students. We also appreciate the additional comments, suggestions, and support of our students and our colleagues at Cornell University, Ithaca College, and University of Washington.

Last, we applaud the extraordinary efforts of a talented group of individuals at McGraw-Hill who made all of this come together. We would especially like to thank Tim Vertovec, our managing director; Natalie King, our senior brand manager; Rebecca Mann, our senior product developer; Kyle Burdette, our marketing manager; Daryl Horrocks, our program manager; Lori Koetters and Angela Norris, our project managers; Debra Kubiak, our designer; Susan Culbertson, our buyer; and Melissa Homer and Beth Thole, our content licensing specialists.

Robert Libby Patricia A. Libby Frank Hodge

#### CONTENTS IN BRIEF

#### **Chapter 1**

Financial Statements and Business Decisions 2 Focus Company: Le-Nature's Inc.

#### **Chapter 2**

Investing and Financing Decisions and the Accounting System 42

Focus Company: Chipotle Mexican Grill

#### **Chapter 3**

**Operating Decisions and the Accounting System** 102 *Focus Company:* Chipotle Mexican Grill

#### **Chapter 4**

Adjustments, Financial Statements, and the Quality of Earnings 164

Focus Company: Chipotle Mexican Grill

#### **Chapter 5**

**Communicating and Interpreting Accounting Information** 230 *Focus Company:* Apple Inc.

#### **Chapter 6**

Reporting and Interpreting Sales Revenue, Receivables, and Cash 282

Focus Company: Deckers Brands

#### **Chapter 7**

Reporting and Interpreting Cost of Goods Sold and Inventory 332

Focus Company: Harley-Davidson, Inc.

#### **Chapter 8**

Reporting and Interpreting Property, Plant, and Equipment; Intangibles; and Natural Resources 388

Focus Company: Southwest Airlines

#### **Chapter 9**

Reporting and Interpreting Liabilities 458

Focus Company: Starbucks

#### **Chapter 10**

**Reporting and Interpreting Bond Securities** 506 Focus Company: Amazon

#### **Chapter 11**

**Reporting and Interpreting Stockholders' Equity** 554 Focus Company: Whole Foods Market

#### **Chapter 12**

**Statement of Cash Flows** 600 Focus Company: National Beverage Corp.

#### **Chapter 13**

**Analyzing Financial Statements** 658 *Focus Company:* The Home Depot

#### Appendix A

Reporting and Interpreting Investments in Other Corporations A-0
Focus Company: Graham Holdings Company

#### **Appendix B**

American Eagle Outfitters, Inc., Form 10-K Annual Report B-1

#### Appendix C

Urban Outfitters, Inc., Form 10-K Annual Report C-1

#### **Appendix D**

Industry Ratio Report D-0

#### **Appendix E**

Present and Future Value Tables E-1

#### Glossary G-1

Company Index IND-1

Subject Index IND-5

MBA Companion (Available in McGraw-Hill

Education's Create)

Leases, Income Taxes, and Retirement Obligations

Focus Company: Under Armour

Demonstration Case 21

#### CHAPTER SUPPLEMENT A: TYPES OF BUSINESS ENTITIES 22 **Chapter 1** CHAPTER SUPPLEMENT B: EMPLOYMENT IN THE Financial Statements and Business Decisions 2 ACCOUNTING PROFESSION TODAY 23 End-of-Chapter Material 24 Le-Nature's Inc. **Chapter 2** Understanding the Business The Accounting System 3 Investing and Financing Decisions and the Why Study Financial Accounting? 4 Accounting System 42 Your Goals for Chapter 1 5 The Four Basic Financial Statements: An Overview 6 Chipotle Mexican Grill 43 The Balance Sheet 6 Understanding the Business 44 FINANCIAL ANALYSIS: Overview of Accounting Concepts 45 Interpreting Assets, Liabilities, and Stockholders' Equity on the Concepts Emphasized in Chapter 2 45 Balance Sheet 8 Pause for Feedback and Self-Study Quiz 49 • Pause for Feedback and Self-Study Quiz 8 FINANCIAL ANALYSIS: The Income Statement 9 Unrecorded but Valuable Assets and Liabilities 49 FINANCIAL ANALYSIS: What Business Activities Cause Changes in Financial Statement Analyzing the Income Statement: Beyond the Bottom Line 10 Amounts? 49 • Pause for Feedback and Self-Study Quiz 11 Nature of Business Transactions 49 Statement of Stockholders' Equity 11 Accounts 50 How Do Transactions Affect Accounts? 51 FINANCIAL ANALYSIS: Principles of Transaction Analysis 51 Interpreting Retained Earnings 12 Analyzing Chipotle's Transactions 53 Pause for Feedback and Self-Study Quiz 13 • Pause for Feedback and Self-Study Quiz 55 Statement of Cash Flows 13 How Do Companies Keep Track of Account Balances? 56 FINANCIAL ANALYSIS: The Direction of Transaction Effects 57 Interpreting the Cash Flow Statement 14 Pause for Feedback and Self-Study Quiz 58 Pause for Feedback and Self-Study Quiz 14 Analytical Tools 59 Relationships Among the Statements 15 FINANCIAL ANALYSIS: Notes and Financial Statement Formats 15 Inferring Business Activities from T-Accounts 61 Summary of the Four Basic Financial Statements 16 Transaction Analysis Illustrated 62 Responsibilities for the Accounting Communication Pause for Feedback and Self-Study Quiz 65 Process 16 How Is the Balance Sheet Prepared and Analyzed? Generally Accepted Accounting Principles 16 Classified Balance Sheet 67 INTERNATIONAL PERSPECTIVE: INTERNATIONAL PERSPECTIVE: The International Accounting Standards Board and Global Convergence of Accounting Standards 18 Understanding Foreign Financial Statements 68 Ensuring the Accuracy of Financial Statements 18 Ratio Analysis in Decision Making 68

Preface iv

KET RATIO ANALYSIS:	Chapter 4
Current Ratio 69	Adjustments, Financial Statements, and the Quality
<ul> <li>Pause for Feedback and Self-Study Quiz 70</li> </ul>	of Earnings 164
FOCUS ON CASH FLOWS: Investing and Financing Activities 70	Chipotle Mexican Grill 165
Pause for Feedback and Self-Study Quiz 71	Understanding the Business 165
Demonstration Case 71	Adjusting Revenues and Expenses 166
End-of-Chapter Material 74	Accounting Cycle 166 Purpose of Adjustments 166
	Types of Adjustments 167
Chanter 3	Adjustment Process 168
Chapter 3	Pause for Feedback and Self-Study Quiz 177
Operating Decisions and the Accounting System 102	A QUESTION OF ETHICS:
Chipotle Mexican Grill 103	Adjustments and Incentives 179
·	Preparing Financial Statements 179
Understanding the Business 104 How Do Business Activities Affect the Income Statement? 104	Income Statement 182
The Operating Cycle 104	Statement of Stockholders' Equity 183
Elements of the Income Statement 106	Balance Sheet 183
INTERNATIONAL PERSPECTIVE:	FOCUS ON CASH FLOWS:
Income Statement Differences 109	Cash Flows from Operations, Net Income, and the Quality of Earnings 183
How are Operating Activities Recognized and Measured? 109	
Accrual Accounting 110	KEY RATIO ANALYSIS:
FINANCIAL ANALYSIS:	Total Asset Turnover Ratio 185
Revenue Recognition for More Complex Customer Contracts 111	Closing the Books 185 End of the Accounting Cycle 185
Pause for Feedback and Self-Study Quiz 112	Pause for Feedback and Self-Study Quiz 187
Pause for Feedback and Self-Study Quiz 114	Post-Closing Trial Balance 188
A QUESTION OF ETHICS:	Demonstration Case 188
Management's Incentives to Violate Accounting Rules 115	End-of-Chapter Material 193
The Expanded Transaction Analysis Model 115	Comprehensive Problems (Chapters 1–4) 219
Transaction Analysis Rules 115	
Analyzing Chipotle's Transactions 117	Chapter 5
Pause for Feedback and Self-Study Quiz 123	Communicating and Interpreting Accounting
How Is the Income Statement Prepared	Information 230
and Analyzed? 125	A 1.1
Classified Income Statement 126	Apple Inc. 231 Understanding the Business 231
KEY RATIO ANALYSIS:	-
Net Profit Margin 126	A QUESTION OF ETHICS: The Fraud Triangle 232
FOCUS ON CASH FLOWS:	
Operating Activities 127	Players in the Accounting Communication Process 233 Regulators (SEC, FASB, PCAOB, Stock Exchanges) 233
Pause for Feedback and Self-Study Quiz 128	Managers (CEO, CFO, and Accounting Staff) 233
Demonstration Case 129	Board of Directors (Audit Committee) 234
End-of-Chapter Material 133	Auditors 234

Information Intermediaries: Information Services and Financial Motivating Sales and Collections 285 Analysts 235 Credit Card Sales to Consumers 285 Sales Discounts to Businesses 285 FINANCIAL ANALYSIS: Information Services and Your Job Search 237 FINANCIAL ANALYSIS: To Take or Not to Take the Discount, Users: Institutional and Private Investors, Creditors, and Others 237 That Is the Ouestion 286 • Pause for Feedback and Self-Study Quiz 238 Sales Returns and Allowances 287 The Disclosure Process 238 Reporting Net Sales 287 Press Releases 238 Pause for Feedback and Self-Study Quiz 288 FINANCIAL ANALYSIS: Measuring and Reporting Receivables 289 How Does the Stock Market React to Earnings Classifying Receivables 289 Announcements? 239 Annual Reports and Form 10-K 239 INTERNATIONAL PERSPECTIVE: Quarterly Reports and Form 10-Q 240 Foreign Currency Receivables 289 Other SEC Reports 240 Accounting for Bad Debts 289 A Closer Look at Financial Statement Formats and Notes 240 FINANCIAL ANALYSIS: Classified Balance Sheet 241 Bad Debt Recoveries 291 Classified Income Statement 242 Reporting Accounts Receivable and Bad Debts 292 FINANCIAL ANALYSIS: · Pause for Feedback and Self-Study Quiz 293 Statement of Comprehensive Income 243 Estimating Bad Debts 293 Pause for Feedback and Self-Study Quiz 244 Control over Accounts Receivable 295 **KEY RATIO ANALYSIS: KEY RATIO ANALYSIS:** Gross Profit Percentage 244 Receivables Turnover Ratio 296 Statement of Stockholders' Equity 245 FOCUS ON CASH FLOWS: Statement of Cash Flows 246 Accounts Receivable 297 Notes to Financial Statements 247 Voluntary Disclosures 249 • Pause for Feedback and Self-Study Quiz 298 Reporting and Safeguarding Cash 299 INTERNATIONAL PERSPECTIVE: Differences in Accounting Methods Acceptable under IFRS and U.S. Cash and Cash Equivalents Defined 299 GAAP 249 Cash Management 299 Internal Control of Cash 299 Return on Assets Analysis: A Framework for Evaluating Company Performance 250 A QUESTION OF ETHICS: KEY RATIO ANALYSIS: Ethics and the Need for Internal Control 300 Return on Assets (ROA) 250 Reconciliation of the Cash Accounts and the Bank Statements 300 ROA Profit Driver Analysis and Business Strategy 251 Pause for Feedback and Self-Study Quiz 304 How Transactions Affect Ratios 252 Epilogue 305 • Pause for Feedback and Self-Study Quiz 254 Demonstration Case A 305 Demonstration Case B 306 Demonstration Case 255 CHAPTER SUPPLEMENT: RECORDING DISCOUNTS AND RETURNS 307 End-of-Chapter Material 257 End-of-Chapter Material 308

**Chapter 7** 

and Inventory 332

Harley-Davidson, Inc. 333

Understanding the Business 333

Reporting and Interpreting Cost of Goods Sold

## Chapter 6

## Reporting and Interpreting Sales Revenue, Receivables, and Cash 282

Understanding the Business 282
Deckers Brands 283
Accounting for Net Sales Revenue 284

End-of-Chapter Material 362

Nature of Inventory and Cost of Goods Sold 335 **Chapter 8** Items Included in Inventory 335 Reporting and Interpreting Property, Plant, and Costs Included in Inventory Purchases 336 **Equipment; Intangibles; and Natural Resources** 388 FINANCIAL ANALYSIS: Applying the Materiality Constraint Southwest Airlines 389 in Practice 336 Understanding the Business 389 Flow of Inventory Costs 336 Acquisition and Maintenance of Plant and Equipment 391 Cost of Goods Sold Equation 337 Classifying Long-Lived Assets 391 • Pause for Feedback and Self-Study Quiz 339 Measuring and Recording Acquisition Cost 391 Perpetual and Periodic Inventory Systems 340 KEY RATIO ANALYSIS: Inventory Costing Methods 340 Fixed Asset Turnover 392 Specific Identification Method 341 Cost Flow Assumptions 341 • Pause for Feedback and Self-Study Quiz 395 Repairs, Maintenance, and Improvements 396 INTERNATIONAL PERSPECTIVE: FINANCIAL ANALYSIS: LIFO and International Comparisons 344 WorldCom: Hiding Billions in Expenses Financial Statement Effects of Inventory Methods 344 through Capitalization 398 Managers' Choice of Inventory Methods 345 Pause for Feedback and Self-Study Quiz 398 A QUESTION OF ETHICS: Use, Impairment, and Disposal of Plant LIFO and Conflicts between Managers' and Owners' Interests 346 and Equipment 398 • Pause for Feedback and Self-Study Quiz 347 Depreciation Concepts 398 Valuation at Lower of Cost or Market (Net Realizable Value) FINANCIAL ANALYSIS: Evaluating Inventory Management 349 Book Value as an Approximation of Remaining Life 400 Measuring Efficiency in Inventory Management 349 FINANCIAL ANALYSIS: **KEY RATIO ANALYSIS:** Differences in Estimated Lives within a Single Industry 401 Inventory Turnover 349 Alternative Depreciation Methods 401 Pause for Feedback and Self-Study Quiz 350 FINANCIAL ANALYSIS: Inventory Methods and Financial Statement Analysis 350 Impact of Alternative Depreciation Methods 406 FINANCIAL ANALYSIS: Pause for Feedback and Self-Study Quiz 406 LIFO and Inventory Turnover Ratio 352 FINANCIAL ANALYSIS: Pause for Feedback and Self-Study Quiz 353 Increased Profitability Due to an Accounting Adjustment? Reading Control of Inventory 353 the Notes 407 Internal Control of Inventory 353 Errors in Measuring Ending Inventory 353 INTERNATIONAL PERSPECTIVE: Component Allocation 407 Pause for Feedback and Self-Study Quiz 354 How Managers Choose 407 Inventory and Cash Flows 355 A QUESTION OF ETHICS: FOCUS ON CASH FLOWS: Two Sets of Books 408 Inventory 355 Measuring Asset Impairment 409 Demonstration Case 356 Disposal of Property, Plant, and Equipment 410 CHAPTER SUPPLEMENT A: LIFO LIQUIDATIONS 358 Pause for Feedback and Self-Study Quiz 411 CHAPTER SUPPLEMENT B: FIFO AND LIFO COST OF GOODS Intangible Assets and Natural Resources 412 SOLD UNDER PERIODIC VERSUS PERPETUAL INVENTORY SYSTEMS 359 Acquisition and Amortization of Intangible Assets 412 CHAPTER SUPPLEMENT C: ADDITIONAL ISSUES IN FINANCIAL ANALYSIS: MEASURING PURCHASES 360

Research and Development Costs: Not an Intangible Asset under

U.S. GAAP 415

INTERNATIONAL PERSPECTIVE: Lease Liabilities 472 Differences in Accounting for Tangible and Intangible Assets 416 Computing Present Values 473 Present Value of a Single Amount 474 Acquisition and Depletion of Natural Resources 417 Pause for Feedback and Self-Study Quiz 475 FOCUS ON CASH FLOWS: Present Value of an Annuity 475 Productive Assets and Depreciation 418 A QUESTION OF ETHICS: FINANCIAL ANALYSIS: Truth in Advertising 477 A Misinterpretation 419 Accounting Applications of Present Values 477 Demonstration Case A 420 Demonstration Case 481 Demonstration Case B 422 CHAPTER SUPPLEMENT A: PRESENT VALUE CHAPTER SUPPLEMENT: CHANGES IN DEPRECIATION COMPUTATIONS USING A CALCULATOR OR ESTIMATES 423 EXCEL 482 Pause for Feedback and Self-Study Quiz 424 CHAPTER SUPPLEMENT B: DEFERRED TAXES 485 End-of-Chapter Material 425 End-of-Chapter Material 486 Comprehensive Problem (Chapters 6-8) 450 **Chapter 10 Chapter 9** Reporting and Interpreting Bond Securities Reporting and Interpreting Liabilities 458 Amazon 507 Understanding the Business 458 Understanding the Business 507 Starbucks 459 Characteristics of Bond Securities Liabilities Defined and Classified 460 Why Issue Bonds? 508 Current Liabilities 461 Bond Terminology 509 Accounts Payable 461 Bond Issuance Process 510 **KEY RATIO ANALYSIS:** FINANCIAL ANALYSIS: Accounts Payable Turnover 462 Bond Rating Agencies and Their Assessments Accrued Liabilities 462 of Default Risk 511 Deferred Revenues 465 Reporting Bond Transactions 512 Notes Payable 466 FINANCIAL ANALYSIS: Current Portion of Long-Term Debt 467 Bond Information from the Business Press 513 FINANCIAL ANALYSIS: Refinancing Debt: Current or Long-Term Pause for Feedback and Self-Study Quiz 513 Liability? 467 Bonds Issued at Par 514 Contingent Liabilities Reported on the • Pause for Feedback and Self-Study Quiz 515 Balance Sheet 468 KEY RATIO ANALYSIS: Contingent Liabilities Reported in the Footnotes 468 Times Interest Earned 516 INTERNATIONAL PERSPECTIVE: Bonds Issued at a Discount 517 It's a Matter of Degree 469 Pause for Feedback and Self-Study Quiz 521 Working Capital Management 470 Bonds Issued at a Premium 521 FOCUS ON CASH FLOWS: Pause for Feedback and Self-Study Quiz 524 Working Capital and Cash Flows 470 The Book Value of a Bond over Time 524 • Pause for Feedback and Self-Study Quiz 470 FINANCIAL ANALYSIS: Long-Term Liabilities 471 Zero Coupon Bonds 525 Long-Term Notes Payable and Bonds 471 KEY RATIO ANALYSIS: INTERNATIONAL PERSPECTIVE:

Debt-to-Equity 526

Borrowing in Foreign Currencies 471

Early Retirement of Bonds 527

FOCUS ON CASH FLOWS:

Bonds Payable 528

Demonstration Case 529

CHAPTER SUPPLEMENT: ACCOUNTING FOR BONDS WITHOUT A DISCOUNT ACCOUNT OR PREMIUM ACCOUNT 529

• Pause for Feedback and Self-Study Quiz 531

Bonds Issued at a Premium 532

Pause for Feedback and Self-Study Quiz 534

End-of-Chapter Material 535

#### **Chapter 11**

#### Reporting and Interpreting Stockholders' Equity 554

Understanding the Business 554 Whole Foods Market 555

Ownership of a Corporation 557

Benefits of Stock Ownership 557

Authorized, Issued, and Outstanding Shares 558

KEY RATIO ANALYSIS:

Earnings per Share (EPS) 559

Common Stock Transactions 559

Initial Sale of Stock 560

Sale of Stock in Secondary Markets 560

Stock Issued for Employee Compensation 561

Repurchase of Stock 561

• Pause for Feedback and Self-Study Quiz 562

Dividends on Common Stock 563

KEY RATIO ANALYSIS:

Dividend Yield 563

Key Dividend Dates 564

FINANCIAL ANALYSIS:

Impact of Dividends on Stock Price 565

Pause for Feedback and Self-Study Quiz 565

Stock Dividends and Stock Splits 566

Stock Dividends 566

Stock Splits 567

• Pause for Feedback and Self-Study Quiz 568

Statement of Stockholders' Equity 569 Preferred Stock Transactions 570

INTERNATIONAL PERSPECTIVE:

What's in a Name? 571

Dividends on Preferred Stock 571

FINANCIAL ANALYSIS:

Preferred Stock and Limited Voting Rights 572

FOCUS ON CASH FLOWS:

Financing Activities 572

Demonstration Case 573

CHAPTER SUPPLEMENT: ACCOUNTING FOR OWNERS'

EQUITY FOR SOLE PROPRIETORSHIPS AND

PARTNERSHIPS 574

End-of-Chapter Material 578

Comprehensive Problem (Chapters 9-11) 596

#### **Chapter 12**

#### Statement of Cash Flows 600

Understanding the Business 600
National Beverage Corporation 601
Classifications of the Statement of Cash Flows 602
Cash Flows from Operating Activities 603
Cash Flows from Investing Activities 604
Cash Flows from Financing Activities 605
Net Increase (Decrease) in Cash 605

Pause for Feedback and Self-Study Quiz 605

Relationships to the Balance Sheet and Income Statement 606
Preliminary Steps in Preparing the Cash Flow Statement 607
Reporting and Interpreting Cash Flows from Operating
Activities 609

Reporting Cash Flows from Operating Activities—Indirect Method 609

INTERNATIONAL PERSPECTIVE:

Classification of Interest on the Cash Flow Statement 613

Pause for Feedback and Self-Study Quiz 614

Interpreting Cash Flows from Operating Activities 614

KEY RATIO ANALYSIS:

Quality of Income Ratio 615

A QUESTION OF ETHICS:

Fraud and Cash Flows from Operations 616

Reporting and Interpreting Cash Flows from

Investing Activities 616

Reporting Cash Flows from Investing Activities 616
Interpreting Cash Flows from Investing Activities 617

KEY RATIO ANALYSIS:

Capital Acquisitions Ratio 618

FINANCIAL ANALYSIS:

Free Cash Flow 618

Reporting and Interpreting Cash Flows from Financing Activities 619

Reporting Cash Flows from Financing Activities 619

Interpreting Cash Flows from Financing Activities 620

• Pause for Feedback and Self-Study Quiz 621

Completing the Statement and Additional

Disclosures 621

Statement Structure 621

Supplemental Cash Flow Information 622

Epilogue 623

Demonstration Case 623

CHAPTER SUPPLEMENT A: REPORTING CASH FLOWS FROM OPERATING ACTIVITIES—DIRECT METHOD 625

• Pause for Feedback and Self-Study Quiz 628

CHAPTER SUPPLEMENT B: ADJUSTMENT FOR GAINS AND LOSSES ON SALE OF LONG-TERM ASSETS—INDIRECT METHOD 628

CHAPTER SUPPLEMENT C: T-ACCOUNT APPROACH (INDIRECT METHOD) 629

End-of-Chapter Material 631

#### **Chapter 13**

#### **Analyzing Financial Statements** 658

The Home Depot 659

Understanding the Business 659
The Investment Decision 663
Understanding a Company's Strategy 664
Financial Statement Analysis 666
Component Percentages and Ratio Analysis 667
Component Percentages 667
Ratio Analysis 668
Profitability Ratios 669

• Pause for Feedback and Self-Study Quiz 673

Asset Turnover Ratios 673

FINANCIAL ANALYSIS:

The DuPont Model 677

Liquidity Ratios 677

Pause for Feedback and Self-Study Quiz 679

Solvency Ratios 679 Market Ratios 680

• Pause for Feedback and Self-Study Quiz 681

Interpreting Ratios and Other Analytical Considerations 682

Other Financial Information 682

A QUESTION OF ETHICS:

Insider Information 683

End-of-Chapter Material 683

#### **Appendix A**

## Reporting and Interpreting Investments in Other Corporations A-0

Graham Holdings Company A-1

#### **Appendix B**

American Eagle Outfitters, Inc., Form 10-K Annual Report B-1

#### **Appendix C**

Urban Outfitters, Inc., Form 10-K Annual Report C-1

#### **Appendix D**

**Industry Ratio Report** D-0

#### **Appendix E**

Present and Future Value Tables E-1

Glossary G-1

Company Index IND-1

Subject Index IND-5

**MBA Companion** (Available in McGraw-Hill Education's Create)

Leases, Income Taxes, and Retirement Obligations

Under Armour

Lease Overview

Income Taxes Overview

Pensions and Other Postretirement Benefits Overview

# Financial Accounting

# Financial Statements and Business Decisions

e-Nature's Inc. designed its business strategy to ride the growing wave of interest in noncarbonated beverages. And apparently its strategy was a huge success: Its financial statements reported growth in sales from \$156 to \$275 million in just three years. How did this small family-run business compete with the likes of Coke and Pepsi in this growing market? The business press suggested the first key to its success was manufacturing a broad range of products that fit into the fastest growing "healthy" segments: flavored waters, teas, and fruit drinks. Founder and CEO Gregory Podlucky said that an obsessive drive for quality and efficiency was just as critical. Matching customers' concerns for the environment and healthy living, Le-Nature's was praised as one of the first companies to switch to environmentally friendlier PET plastic bottles and to employ safe in-bottle pasteurization. Its 21st-century manufacturing operation in Latrobe, Pennsylvania, produced everything that goes into its products, from the injection-molded PET bottles to the final packaging. Complete control over the whole process assures quality and provides the flexibility to respond quickly to changes in customers' demands. When convenience stores moved to larger-sized drinks or school cafeterias switched from carbonated beverages to healthier drinks, Le-Nature's could change its production to meet the customers' needs. In August, the company opened a second new stateof-the-art manufacturing facility in Arizona to meet the apparent growing demand.

But here is the twist: Just three short months later, investigators discovered that Le-Nature's phenomenal sales growth was more fiction than fact. How could this seeming success story portrayed in the financial statements really be one of the most remarkable frauds in history?

Chapter 1 concentrates on the key financial statements that businesspeople rely upon when they evaluate a company's performance as well as the importance of accurate financial statements in making our economic system work. We discuss these issues in the context of Le-Nature's rise and fall.

Accounting knowledge will be valuable to you only if you can apply it in the real world. Learning is also easier when it takes place in real contexts. So at the beginning of each chapter we always provide some background about the business that will provide the context for the chapter discussion.

## Learning Objectives

After studying this chapter, you should be able to:

- **1-1** Recognize the information conveyed in each of the four basic financial statements and the way that it is used by different decision makers (investors, creditors, and managers).
- 1-2 Identify the role of generally accepted accounting principles (GAAP) in determining financial statement content and how companies ensure the accuracy of their financial statements.

chapter



© James F. Quinn/KRT/Newscom

#### UNDERSTANDING THE BUSINESS

Le-Nature's Inc., our focus company for this chapter, was founded by Gregory Podlucky and his brother Jonathan, who initially were the sole owners or stockholders of the company. They were also the managers of the company. Using expertise gained working at their parents' brewery (Stoney's Beer), the brothers were early believers in the trend toward healthier, noncarbonated beverages. Like most entrepreneurs, their growth ambitions quickly outpaced their own financial resources. So they turned to banks, including Wells Fargo Bank and other lenders, to finance additional manufacturing facilities and equipment. Different units of Wells Fargo continued to arrange lending to Le-Nature's as the need arose, becoming its largest lender or creditor. Creditors make money on the loans by charging interest. The Podluckys also convinced others to buy stock in Le-Nature's. These individuals became part owners or stockholders along with the Podluckys. They hoped to receive a portion of what the company earned in the form of cash payments called **dividends** and to eventually sell their share of the company at a higher price than they paid. Creditors are more willing to lend and stock prices usually rise when creditors and investors expect the company to do well in the future. Both groups often judge future performance based on information in the company's financial statements.

#### The Accounting System

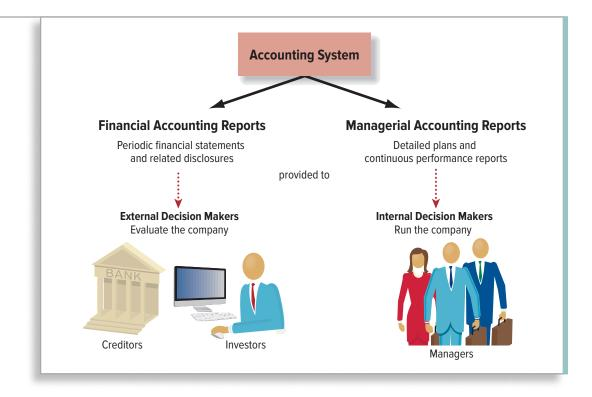
Managers (often called **internal decision makers**) need information about the company's business activities to manage the operating, investing, and financing activities of the firm. Stockholders and creditors (often called **external decision makers**) need information about these same business activities to assess whether

**FOCUS COMPANY:** 

#### Le-Nature's Inc.

USING FINANCIAL STATEMENT INFORMATION TO MANAGE GROWTH

The Accounting System and Decision Makers



#### **ACCOUNTING**

A system that collects and processes (analyzes, measures, and records) financial information about an organization and reports that information to decision makers.

the company will be able to pay back its debts with interest and pay dividends. All businesses must have an accounting system that collects and processes financial information about an organization's business activities and reports that information to decision makers. Le-Nature's business activities included:

- Financing Activities: borrowing or paying back money to lenders and receiving additional funds from stockholders or paying them dividends.
- Investing Activities: buying or selling items such as plant and equipment used in the production of beverages.
- Operating Activities: the day-to-day process of purchasing raw tea and other ingredients from suppliers, manufacturing beverages, delivering them to customers, collecting cash from customers, and paying suppliers.

Exhibit 1.1 outlines the two parts of the accounting system. Internal managers typically require continuous, detailed information because they must plan and manage the day-to-day operations of the organization. Developing accounting information for internal decision makers, called managerial or management accounting, is the subject of a separate accounting course. The focus of this text is accounting for external decision makers, called financial accounting, and the four basic financial statements and related disclosures that are periodically produced by that system.

#### Why Study Financial Accounting?

No matter what your business career goals, you can't get away from financial accounting. You may want to work for an investment firm, a bank, or an accounting firm that would be involved in the financing of companies like Le-Nature's. We will focus much of our discussion on the perspectives of investors, creditors, and preparers of financial statements. However, you might not be aware that managers within the firm also make direct use of financial statements. For example, marketing managers and credit managers use customers' financial statements to decide whether to extend credit to their customers. Supply chain managers analyze suppliers' financial statements to see whether the suppliers have the resources to meet demand and invest in future development. Both the employees' unions and company **human resource managers** use financial statements as a basis for contract negotiations over pay rates. Financial statement figures even serve as a basis for calculating employee bonuses. Regardless of the functional area of management in which you are employed, you will use financial statement data.

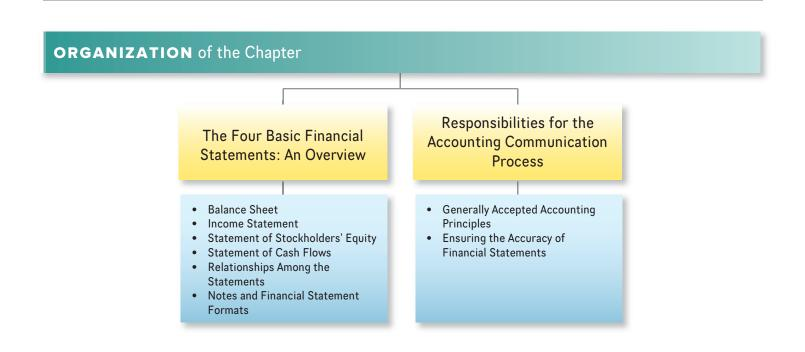
We begin with a brief but comprehensive overview of the information reported in the four basic financial statements and the people and organizations involved in their preparation and use. This overview provides a context in which you can learn the more detailed material presented in the chapters that follow. Then we will discuss the parties that are responsible for the accuracy of financial statements as well as the consequences of misstated financial statements. Le-Nature's stockholders and creditors used its financial statements to learn more about the company before making their investment and lending decisions. In doing so, they assumed that the statements accurately represented Le-Nature's financial condition.

#### Your Goals for Chapter 1

To understand the way in which creditors and stockholders used **Le-Nature's** financial statements, we must first understand what specific information is presented in the four basic financial statements for a company such as Le-Nature's. **PLEASE NOTE: Rather than trying to memorize the definitions of every term used in this chapter, try to focus your attention on learning the general content, structure, and use of the statements. Specifically:** 

- Content: the categories of items (often called **elements**) reported on each of the four statements.
- **Structure:** the **equation** that shows how the elements within the statement are organized and related.
- **Use:** how the information is **used** by stockholders and creditors to make investment and lending decisions.

The Pause for Feedback–Self-Study Quizzes at key points in the chapter will help you assess whether you have reached these goals. Remember that since this chapter is an overview, each concept discussed here will be discussed again in Chapters 2 through 5.



#### **LEARNING OBJECTIVE 1-1**

Recognize the information conveyed in each of the four basic financial statements and the way that it is used by different decision makers (investors, creditors, and managers).

#### **BALANCE SHEET** (STATEMENT OF FINANCIAL POSITION)

Reports the amount of assets, liabilities, and stockholders' equity of an accounting entity at a point in time.



#### **ACCOUNTING ENTITY**

The organization for which financial data are to be collected.

#### **BASIC ACCOUNTING EQUATION (BALANCE** SHEET EQUATION)

Assets = Liabilities + Stockholders' Equity.

#### THE FOUR BASIC FINANCIAL STATEMENTS: AN OVERVIEW

Four financial statements are normally prepared by profit-making organizations for use by investors, creditors, and other external decision makers.

- 1. On its balance sheet, Le-Nature's reports the economic resources it owns and the sources of financing for those resources.
- 2. On its income statement, Le-Nature's reports its ability to sell goods for more than their cost to produce and sell.
- **3.** On its **statement of stockholders' equity,** Le-Nature's reports additional contributions or payments to investors and the amount of income the company reinvested for future growth.
- **4.** On its **statement of cash flows,** Le-Nature's reports its ability to generate cash and how it was used.

The four basic statements can be prepared at any point in time (such as the end of the year, quarter, or month) and can apply to any time span (such as one year, one quarter, or one month). Like most companies, Le-Nature's prepared financial statements for external users (investors and creditors) at the end of each quarter (known as quarterly reports) and at the end of the year (known as annual reports).

#### The Balance Sheet

The purpose of the balance sheet is to report the financial position (amount of assets, liabilities, and stockholders' equity) of an accounting entity at a particular point in time. We can learn a great deal about what the balance sheet reports just by reading the statement from the top. The balance sheet Le-Nature's Inc. presented to creditors and stockholders is shown in Exhibit 1.2.

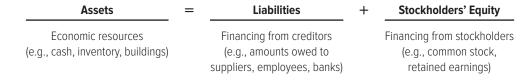
#### Structure

Notice that the **heading** specifically identifies four significant items related to the statement:

- **1. Name of the entity,** Le-Nature's Inc.
- 2. Title of the statement, Balance Sheet.
- **3. Specific date of the statement,** At December 31, 2012.
- **4.** Unit of measure, (in millions of dollars).

The organization for which financial data are to be collected, called an accounting entity, must be precisely defined. On the balance sheet, the business entity itself, not the business owners, is viewed as owning the resources it uses and being responsible for its debts. The heading of each statement indicates the time dimension of the report. The balance sheet is like a financial snapshot indicating the entity's financial position at a specific point in time—in this case, December 31, 2012—which is stated clearly on the balance sheet. Financial reports are normally denominated in the currency of the country in which they are located. U.S. companies report in U.S. dollars, Canadian companies in Canadian dollars, and Mexican companies in Mexican pesos. Le-Nature's statements report in millions of dollars. That is, they round the last six digits to the nearest million dollars. The listing of Cash \$10.6 on Le-Nature's balance sheet actually means \$10,600,000.

Notice that Le-Nature's balance sheet has three major captions; assets, liabilities, and stockholders' equity. The basic accounting equation, often called the balance sheet equation, explains their relationship:



**Balance Sheet** 

LE-NATURE'S INC.*  Balance Sheet  At December 31, 2012  (in millions of dollars)		EXPLANATION  Name of the entity  Title of the statement  Specific date of the statement  Unit of measure
Assets:		Resources controlled by the company
Cash	\$ 10.6	Amount of cash in the company's bank accounts
Accounts receivable	6.6	Amounts owed by customers from prior sales
Inventories	51.2	Ingredients and beverages ready for sale
Property, plant, and equipment	459.0	Factories, production equipment, and land
Total assets	<u>\$527.4</u>	Total amount of company's resources
Liabilities and stockholders' equity:		Sources of financing for company's resources
Liabilities		Financing supplied by creditors
Accounts payable	\$ 26.0	Amounts owed to suppliers for prior purchases
Notes payable to banks	381.7	Amounts owed to banks on written debt contracts
Total liabilities	407.7	
Stockholders' equity		Financing provided by stockholders
Common stock	55.7	Amounts invested in the business by stockholders
Retained earnings	64.0	Past earnings not distributed to stockholders
Total stockholders' equity	119.7	
Total liabilities and stockholders' equity	<u>\$527.4</u>	Total sources of financing for company's resources
The notes are an integral part of these financial states	ments.	

The basic accounting equation shows what we mean when we refer to a company's **financial position:** the economic resources that the company owns and the sources of financing for those resources.

#### **Elements**

Assets are the economic resources owned by the entity. Le-Nature's lists four items under the category Assets. The exact items listed as assets on a company's balance sheet depend on the nature of its operations. But these are common names used by many companies. The four items listed by Le-Nature's are the economic resources needed to manufacture and sell beverages to retailers and vending companies. Each of these economic resources is expected to provide future benefits to the firm. To prepare to manufacture the beverages, Le-Nature's first needed cash to purchase land on which to build factories and install production machinery (property, plant, and equipment). Le-Nature's then began purchasing ingredients and producing beverages, which led to the balance assigned to inventories. When Le-Nature's sells its beverages to grocery stores and others, it sells them on credit and receives promises to pay called accounts receivable, which are collected in cash later.

Every asset on the balance sheet is initially measured at the total cost incurred to acquire it. Balance sheets do not generally show the amounts for which the assets could currently be sold.

Liabilities and stockholders' equity are the sources of financing for the company's economic resources. **Liabilities** indicate the amount of financing provided by creditors. They are the company's debts or obligations. Under the category Liabilities, Le-Nature's lists two items. The accounts payable arise from the purchase of goods



© Adrian Bradshaw/EPA/Newscom

<sup>\*</sup>Le-Nature's statements have been simplified for purposes of our discussion.

or services from suppliers on credit without a formal written contract (or a note). The notes payable to banks result from cash borrowings based on a formal written debt contract with banks.

**Stockholders' equity** indicates the amount of financing provided by owners of the business and reinvested earnings. The investment of cash and other assets in the business by the stockholders is called common stock. The amount of earnings (profits) reinvested in the business (and thus not distributed to stockholders in the form of dividends) is called retained earnings.

In Exhibit 1.2, the Stockholders' Equity section reports two items. The founders and other stockholders' investment of \$55.7 million is reported as common stock. Le-Nature's total earnings (or losses incurred) less all dividends paid to the stockholders since formation of the corporation equals \$64 million and is reported as retained earnings. Total stockholders' equity is the sum of the common stock plus the retained earnings.

## FINANCIAL ANALYSIS



## Interpreting Assets, Liabilities, and Stockholders' Equity on the Balance Sheet

Assessment of **Le-Nature's** assets was important to its creditors, **Wells Fargo Bank** and others, and its stockholders because assets provide a basis for judging whether the company has sufficient resources available to operate. Assets are also important because they could be sold for cash in the event that Le-Nature's went out of business.

Le-Nature's debts are important because creditors and stockholders are concerned about whether the company has sufficient sources of cash to pay its debts. Le-Nature's debts were also relevant to Wells Fargo Bank's decision to lend money to the company because existing creditors share its claim against Le-Nature's assets. If a business does not pay its creditors, the creditors may force the sale of assets sufficient to meet their claims. The sale of assets often fails to cover all of a company's debts, and some creditors may take a loss.

Le-Nature's stockholders' equity is important to Wells Fargo Bank because creditors' claims legally come before those of owners. If Le-Nature's goes out of business and its assets are sold, the proceeds of that sale must be used to pay back creditors before the stockholders receive any money. Thus, creditors consider stockholders' equity a protective "cushion."

# STOP

#### PAUSE FOR FEEDBACK

We just learned the **balance sheet** is a statement of financial position that reports dollar amounts for a company's assets, liabilities, and stockholders' equity at a specific point in time. These elements are related in the basic accounting equation: **Assets = Liabilities + Stockholders' Equity.** Before you move on, complete the following questions to test your understanding of these concepts.

#### SELF-STUDY QUIZ

1. Le-Nature's assets are listed in one section and liabilities and stockholders' equity in another. Notice that the two sections balance in conformity with the basic accounting

<sup>&</sup>lt;sup>1</sup>A corporation is a business that is incorporated under the laws of a particular state. The owners are called **stockholders** or **shareholders**. Ownership is represented by shares of capital stock that usually can be bought and sold freely. The corporation operates as a separate legal entity, separate and apart from its owners. The stockholders enjoy limited liability; they are liable for the debts of the corporation only to the extent of their investments. Chapter Supplement A discusses forms of ownership in more detail.

basic building block for the entire acco	will learn that the basic accounting equation is the unting process. Your task here is to verify that total the numbers for liabilities and stockholders' equity
Learning which items belong in each of step in understanding their meaning. V	of the balance sheet categories is an important first Without referring to Exhibit 1.2, mark each balance set (A), a liability (L), or a stockholders' equity (SE)
Accounts payable Accounts receivable Cash Common stock	Property, plant, and equipment Inventories Notes payable Retained earnings

#### The Income Statement

#### **Structure**

The **income statement** (statement of income, statement of earnings, statement of operations, statement of comprehensive income<sup>2</sup>) reports the accountant's primary measure of performance of a business, revenues less expenses during the accounting period. While the term *profit* is used widely for this measure of performance, accountants prefer to use the technical terms **net income** or net earnings. **Le-Nature's** net income measures its success in selling beverages for more than the cost to generate those sales.

A quick reading of Le-Nature's income statement (Exhibit 1.3) indicates a great deal about its purpose and content. The heading identifies the name of the entity, the title of the report, and the unit of measure used in the statement. Unlike the balance sheet, however, which reports as of a certain date, the income statement reports for a specified period of time (for the year ended December 31, 2012). The time period covered by the financial statements (one year in this case) is called an **accounting period**. Notice that Le-Nature's income statement has three major captions: revenues, expenses, and net income. The income statement equation that describes their relationship is:

Revenues	_	Expenses	=	Net Income
(Cash and promises received from		(Resources used to earn		(Revenues earned minus
delivery of goods and services)		period's revenues)		expenses incurred)

#### **Elements**

Companies earn **revenues** from the sale of goods or services to customers (in Le-Nature's case, from the sale of beverages). Revenues normally are amounts expected to be received for goods or services that have been delivered to a customer, **whether or not the customer has paid for the goods or services.** Retail stores such as **Walmart** and **McDonald's** often receive cash from consumers at the time of sale. However, when Le-Nature's delivers its beverages to retail stores, it receives a promise of future payment called an account receivable, which later is

1. Assets (\$527.4) = Liabilities (\$407.7) + Stockholders' Equity (\$119.7) (in millions).
2. L, A, A, SE, A, A, L, SE (reading down the columns).

INCOME STATEMENT (STATEMENT OF INCOME, STATEMENT OF EARNINGS, STATEMENT OF OPERATIONS, STATEMENT OF COMPREHENSIVE INCOME)

Reports the revenues less the expenses of the accounting period.

#### **ACCOUNTING PERIOD**

The time period covered by the financial statements.



Solutions to SELF-STUDY QUIZ

<sup>&</sup>lt;sup>2</sup>Comprehensive income is sometimes presented in a separate statement. This advanced topic is discussed in Chapter 5.